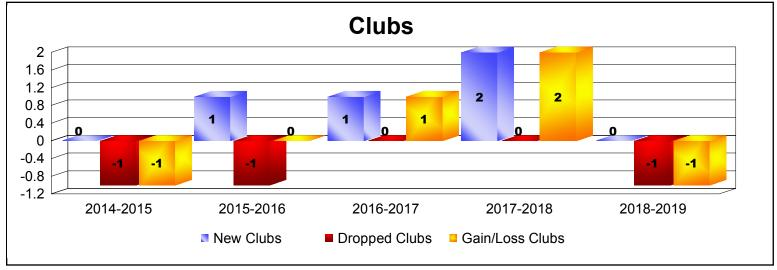
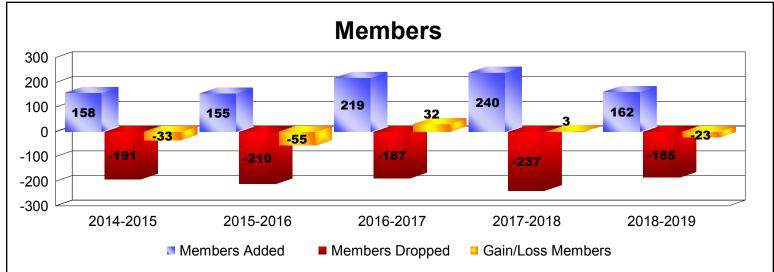
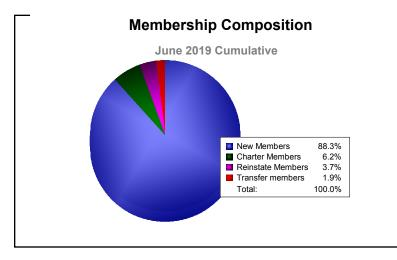
District 23 C

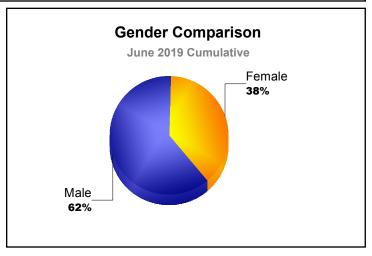
As of June 2019 Cumulative

Year	New Clubs	Dropped Clubs	Gain/ Loss Clubs	New Members	Charter Members	Reinstate Members	Transfer Members	Total Member Added	Total Members Dropped	Gain/ Loss Members
2014-2015	0	-1	-1	142	2	8	6	158	-191	-33
2015-2016	1	-1	0	120	27	4	4	155	-210	-55
2016-2017	1	0	1	173	34	7	5	219	-187	32
2017-2018	2	0	2	163	51	18	8	240	-237	3
2018-2019	0	-1	-1	143	10	6	3	162	-185	-23
Average	1	-1	0	148	25	9	5	187	-202	-15









MBR0065 Page 1 of 1 10/3/2019 3:07:07PM